



THE OFFICE OF

BLACK MALE STUDENT ACHIEVENTENT

Determined to Believe...and Achieve.

Andria Daniel, Family and Community Inclusion Specialist Jennie Zumbusch, Director of Accountability and Evaluation Wisdom Kowouto and Royaire Holliday

OBMSA Mission

We exist to awaken the greatness within Black males in MPS to have them determined to believe and achieve success as defined by their own values and dreams.







Black Males in 2013-14

- 36% 4-yr graduation rate (Class of 2013)
- Average GPA of 1.91
- 16% were suspended one time or more Taught by...
- 84% of teachers in MPS are white
- 77% female







BELIEF

Black male students need to believe in themselves

Educators need to believe in black male students

educators

community

black male students Growth Mindset

Motivation

Self Worth

YOUNG BLACK MEN SEE ACADEMIC SUCCESS IN THEIR FUTURE

parents

Growth Mindset
In sync with school/teacher
Empowerment

EDUCATORS ARE FAIR MINDED AND EQUITABLE

Growth Mindset

Positive Black Male Engagement

Culturally Relevant Curriculum

YOUNG BLACK MEN ARE MOTIVATED TO LEARN

Growth Mindset In sync with school Invested in Success

Provide Resources

OUR SYSTEM OF EDUCATION IS SERVING ALL OF US

Parents need to believe in the teachers Community must believe in a collective system

Targeted School Support

Professional Development

- Strategies to Engage Black Males
- Black Male Voices
- Linking Communities
- Addressing Unconscious Bias
- Becoming an Aunt/Uncle in the Classroom
- Creating Cousins in the Classroom

Authentically Engaging with Parents/Families and Communities

- Parent Workshops
- Quarterly Parent Advisory

Building Lives Acquiring Cultural Knowledge (B.L.A.C.K.)

- Knowledge of Self
- Empowerment/Activism
- Student Engagement/Character Development
- Self-Identity







MPS On-Track Data Portal

Based on best practices for Early Warning Systems, the following data is tracked and students are flagged based on these thresholds:

	% Attendance	Core Course Grades	Suspensions (re-set to zero at the end of each quarter)	Referrals (re-set to zero at the end of each quarter)
Priority	Below 85%	F in any course	1 or more	2 or more
Focus	85—90%	D- to D+ in any course	0	1
On Track	91% or higher	C- or higher in all courses	0	0

A student that is flagged **Priority** in any category will be marked **Priority** overall. A student that is flagged **Focus** in any category (but <u>not</u> Priority) will be marked **Focus** overall.

A student is marked On Track if s/he is flagged On Track in every category.

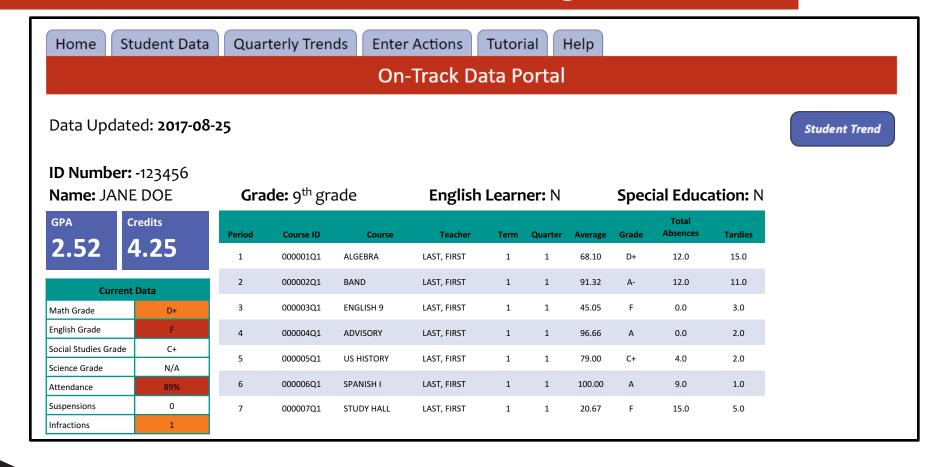
If a student is taking more than one core course in a department (for example, taking two math classes), the grade used/shown will be for the class with the **highest course number**.







Student Data – Individual Student Page









Action Plan Tracker

Call home By/from: Advisor	John Doe	Follow-up needed? Yes Reminder on: 10/31/2017	Result or other notes: N/A	Follow-up complete? No Started: 9/28/2017 Last Edit: 9/28/2017 Edit
Call home By/from: Advisor	John Doe	Follow-up needed? Yes Reminder on: 9/28/2017	Result or other notes: Talked to mom about issue. Decided to plan on calling home again at the end of next month to check-in.	Follow-up complete? Yes Started: 9/25/2017 Last Edit: 9/28/2017 Edit
Academic Plan By/from: Elective Teacher	Jane Doe	Follow-up needed? No	Result or other notes: Made an academic plan with student.	Follow-up complete? Yes Started: 9/23/2017 Last Edit: 9/23/2017 Edit
CFS Parent Contact Log	Jane Doe	Date of contact: 9/21/2017	Student's sister came to pick him up. Spoke to mom.	This data was automatically imported from CFS. To edit this information, you must log into CFS and go to the student's Parent Contact Log.
Call home By/from: Advisor	John Doe	Follow-up needed? Yes Reminder on: 9/20/2017	Result or other notes: Need to call home about issues discussed during team meeting on August 20, 2017.	Follow-up complete? No Started: 9/19/107 Last Edit: 9/19/2017 Edit







King Goal-Setting

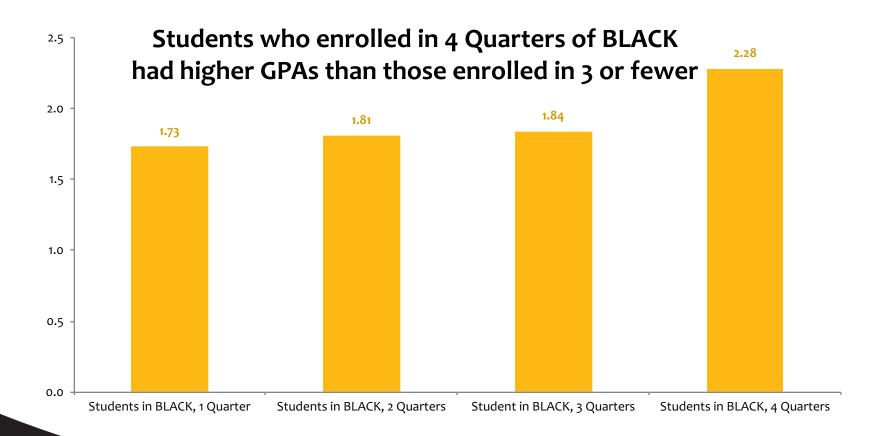
- Goal Sheet handout
- Student planners
- Hear it directly from Kings!

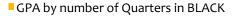






Direct Service with our Kings











End of Year Propensity Score Matching Study

Propensity Score Matching Study

- Included in pool
 - Black males
 - Non-ELL
 - Grades 7-12
 - Non-special sites
 - Active end of year 2017
 - Valid 2015 GPA
- Matching criteria
 - FRL status
 - Special Education status
 - HHM
 - 2015 GPA

Results

Independent Samples t-test full year participants

OUTCOME	Sig. (2- tailed)	R-sq Effect Size		
ANNUAL GPA SY17	0.019*	0.164		
Q4 GPA SY17	0.026*	0.158		
PERCENT ATTEND SY17	0.438	0.054		
CREDIT READY	0.063**	0.162		
*cig at n < 05. **cig at n < 10				

*sig at p.<.05; **sig at p.<.10







OBMSA PARTIC SY17 vs. MATCHED SAMPLE - GRADES 8-12

